

Earnings Presentation

1Q 2024

Member of
Dow Jones
Sustainability Indices
Powered by the S&P Global CSA





Speakers



José Orlandini Chairman of the Board



Marcelo Castiglione
Chief Executive Officer



Gonzalo Soto
Chief Financial Officer





- Latest Events
- Highlights 1Q24
- Financial Results
- Commercial Results
- Final Remarks



Latest Events

Fitch Ratings confirms **SONDA's solvency ratings and** bond lines at AA- with a Stable Outlook.

Pipeline in Brazil US\$ +2.6 billion, and business closed in 1Q24 for **US\$116 million (+79% YoY).**

Leveraging growth through large integration and implementation projects

Progress in the consolidation and integration of Klap anticipate positive results



We continue closing opportunities in strategic fronts...

Transport: -





Strengthening our positioning with new closings

Public-Private Partnerships:



Granting of a new business associated with the base contract of PPP Infovía Digital **Our Startup Ecosystem adds a** fourth country this quarter with a closed deal.



+60 Startups as of Mar-24



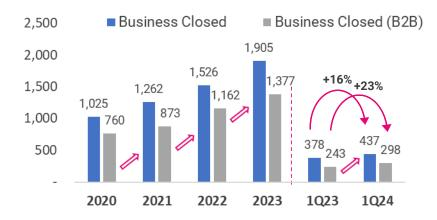


- Latest Events
- Highlights 1Q24
- Financial Results
- Commercial Results
- Final Remarks



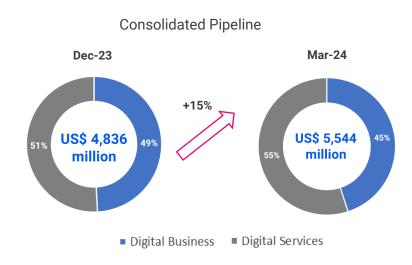
Highlights 1Q24

Verticalization Strategy materializes in Results (US\$ millions)



- 2022 figures exclude Infovía Digital Project (US\$ 170 million)
- B2B excludes Transactional Business (Quintec Distribución + Tecnoglobal + Microgeo + Multicaja)







make it easy

Highlights 1Q24

Quarter Summary

Consolidated Revenue reached US\$ 366 million / +27.5% c/t 1Q23

- → Digital Business (US\$ 146 / +46.3%)
- → Digital Services (US\$ 88 / +15.4%)
- → Transactional Business (US\$ 133 /+19.1%)

Gross Profit totaled US\$ 53 million / +18.4% c/t 1Q23

Operating Income reached US\$ 22 million / +23.8% c/t 1Q23

EBITDA totaled US\$ 35 million / +24.6% c/t 1Q23

Net Income attributable to the owners reached US\$ 5 million, positioning US\$ 8 million below the 1Q23 figures

Consolidated closed deals amount US\$ 437 million / +15.5% compared to 1Q23. 12-month pipeline reaches US\$ 5,544 billion / Brazil represents 47% of the opportunities.



Highlights 1Q24

Marcelo Castiglione asumes as Corporate CEO

- Extensive experience in Venture Capital during the .com era
- +17 years of experience in the IT industry
- At SONDA:
- ✓ Leadership in significant integration projects in the region
 - Comprehensive services with applications for the healthcare industry
 - > Transportation and Smart City initiatives at a regional level
- ✓ Leadership of SONDA's operations in Panama and other Central American countries
- ✓ Leadership of operations in the Southern Cone: Chile, Argentina, and Uruguay







- Latest Events
- Highlights 1Q24
- Financial Results
- Commercial Results
- Final Remarks



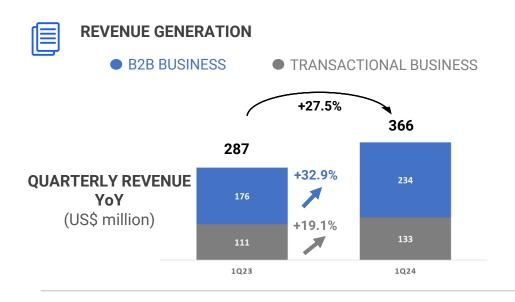
Results: 1Q 2024

Revenue and EBITDA 1Q 2024

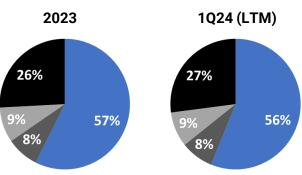


U\$ 366 million

U\$ 234 million (B2B Business)





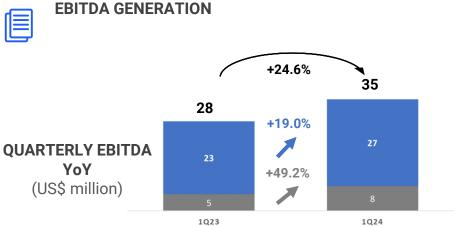




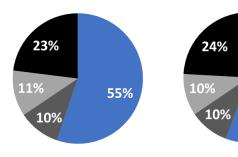
CONSOLIDATED EBITDA

US\$ 35 million

U\$ 27 million (B2B Business)





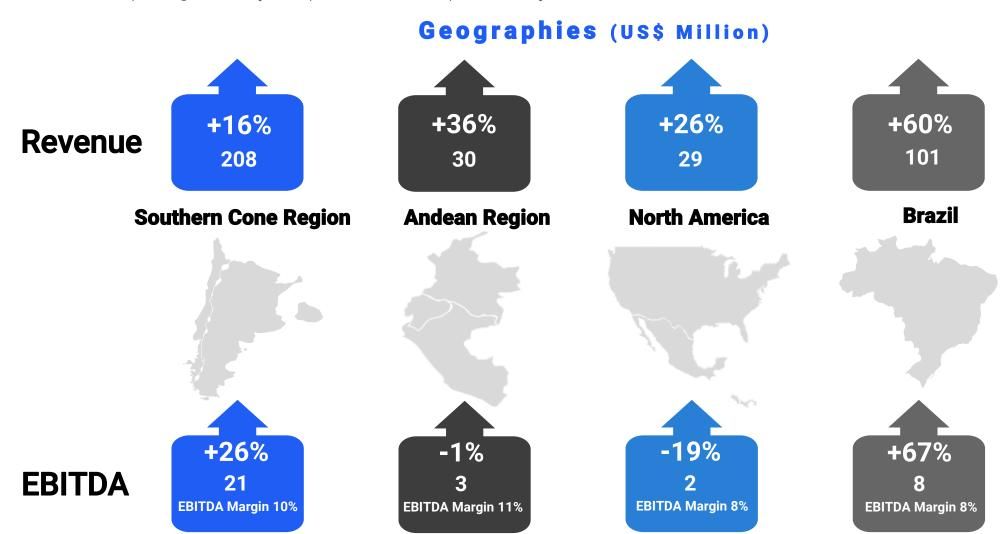


56%

Results: 1Q 2024

Revenue and EBITDA 1Q 2024 by Geography

Reporting Currency compared with same period last year.







- Latest Events
- Highlights 1Q24
- Financial Results
- Commercial Results
- Final Remarks



Commercial Results

Sales

1Q24 US\$ 437 million

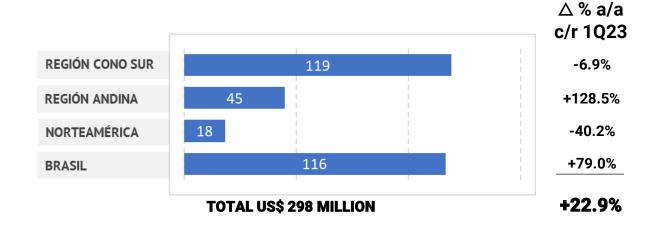
B2B Business

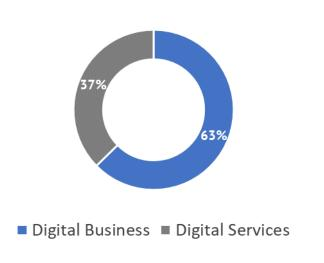
US\$ 298 million

TRANSACTIONAL BUSSINESS

US\$ 139 million

B2B 1Q24 (US\$ MM)





1Q24 SALES HIGHLIGHTS

- Additional businesses in the Infovía Digital contract
- MPS contract with the largest network of clinics in Brazil
- Service Desk project with a major Health Insurance company
- New security contract with the Municipality of Vitacura
- Expansion of security contract in Uruguay
- In Mexico, new fleet management contract for the "Tren Ligero"

+80% correspond to new contracts

Commercial focuses in the medium to long term

Cybersecurity systems, critical in recent years

Migration projects to public and private clouds for various clients

Deployment of hyperscalers, both public and private, in our Data Centers

Comprehensive communications for connecting large industrial zones

Communication management for mining and forestry industries



Resultados Comerciales

Pipeline

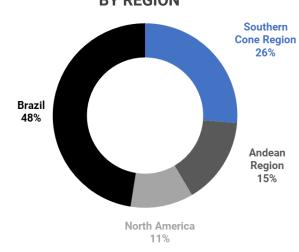


COMMERCIAL OPPORTUNITIES "PIPELINE"

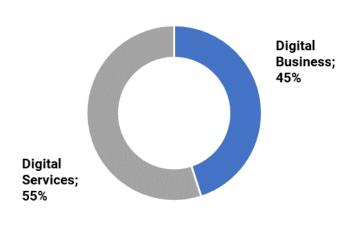
US\$ 5,544 million



PIPELINE CONTRIBUTION (US\$ MM) BY REGION



BY BUSINESS LINE





COMMERCIAL OPPORTUNITIES BY SIZE

| Range | Pipeline | | | | |
|------------------|------------------|------------------|------------------|--------|-------|
| US\$ Millions | Southern Cone | Andean Region | North America | Brazil | Total |
| 0 - 25 | 1,230 | 816 | 501 | 1,895 | 4,442 |
| > 25 | 229 | 28 | 109 | 737 | 1,102 |
| Total | 1,459 | 843 | 610 | 2,632 | 5,544 |



PIPELINE HIGHLIGHTS

- Smart Cities & Mobility solutions reach \$760 million
- Cloud & Data Center solutions reach \$730 million
- ❖ Digital Business Offerings reach \$150 million
- Digital Communications reach \$160 million
- Vertical Industry Solutions reach \$630 million (Banking & Insurance, Retail & Commerce, Health, and Utilities)





- Latest Events
- Highlights 1Q24
- Financial Results
- Commercial Results
- Final Remarks



Final Remarks

Standardization, Efficiency, and Process Quality // Cultural Change in People

Expanding across all countries as an integrator of the various service towers in our portfolio

Deepening the verticalization strategy with value-added solutions

Enhancing large, long-term integration projects with high replicability rates

Consolidation of the Customer Engagement Center (CEC)

Deepening of the Digital Communications business unit







SANTIAGO / APRIL 26, 2024 / FIRST QUARTER EARNINGS PRESENTATION